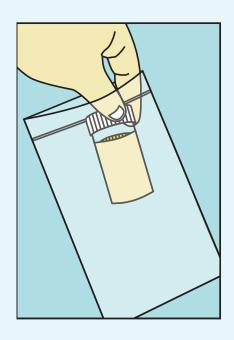


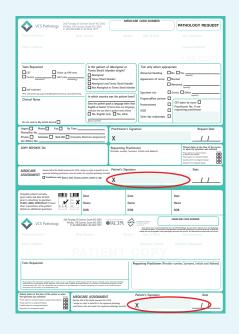


# HISTOLOGY SPECIMENS SECURE PACKAGING



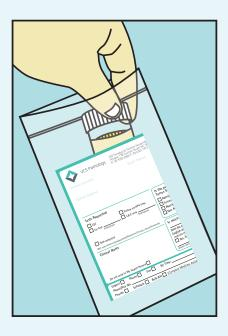
1

Ensure pot/vial is labelled with patient's surname, given name and DOB, then seal in the small zip-lock bag provided.



2

REQUEST SLIP
Please ensure patient signs for histology (bulk billed).



3

Put the bagged histology pack into the zip-lock section of a VCS Pathology specimen bag and the request slip in the outer pocket.

IF YOU POST YOUR SAMPLES TO VCS PATHOLOGY PLEASE SEE THE NEW 'MAILING SPECIMENS TO VCS PATHOLOGY' INFORMATION SHEET AND ENSURE YOU HAVE THE CORRECT PACKAGING (SUPPLIED BY VCS PATHOLOGY).







### GYNAECOLOGICAL HISTOPATHOLOGY

## Gynaecological Histopathology

VCS Pathology provides a specialist gynaecological histopathology service which has significant benefits for referrers and their patients:

- Our pathologists specialise in gynaecological cases and are experts in their field
- VCS Pathology reports about half of CSTs in Victoria
- Liquid based cytology tests taken prior to biopsy are often immediately available for review and correlation
- Our quality assurance procedures correlate cervical cytology and histology results to ensure that each case receives the most comprehensive analysis
- Histology results prompt turnaround time, usually within 2 working days and often within 24 hours (for results sent by electronic transfer)

#### **BULK-BILLED TEST**

If the patient has signed the request form and provided their Medicare details.



VULVA
Biopsies
Excisions

**CERVIX** 

VAGINA
Biopsies
Excisions

**ENDOMETRIUM**Biopsy

Biopsy
LLETZ/LEEP Curette
Cone Ablation

**UTERUS** 

Total Hysterectomy

### **PERITONEUM**

Biopsy

**TUBES / OVARIES** 

Biopsy Cystectomy Oophorectomy Salpingectomy

\*Please note that we do not provide a frozen section service.



PO Box 178, Carlton South, Victoria Telephone: (03) 9250 0300 Fax: (03) 9349 1977 Website: www.acpcc.org.au

Simple
Hysterectomy
Total Hysterec